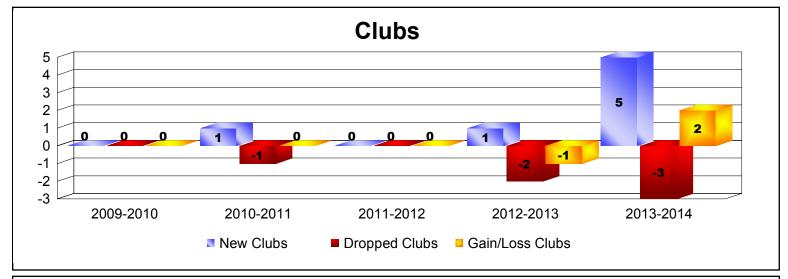
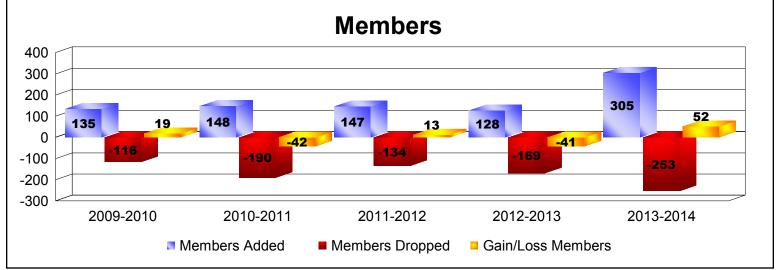
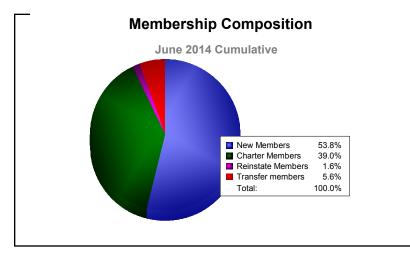
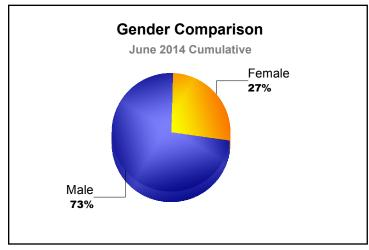
District 105EA As of June 2014 Cumulative

Year	New Clubs	Dropped Clubs	Gain/ Loss Clubs	New Members	Charter Members	Reinstate Members	Transfer Members	Total Member Added	Total Members Dropped	Gain/ Loss Members
2009-2010	0	0	0	113	0	4	18	135	-116	19
2010-2011	1	-1	0	112	21	6	9	148	-190	-42
2011-2012	0	0	0	132	0	6	9	147	-134	13
2012-2013	1	-2	-1	81	20	4	23	128	-169	-41
2013-2014	5	-3	2	164	119	5	17	305	-253	52
Average	1	-1	0	120	32	5	15	173	-172	0









MBR0065 Page 1 of 1 9/2/2014 12:29:31PM